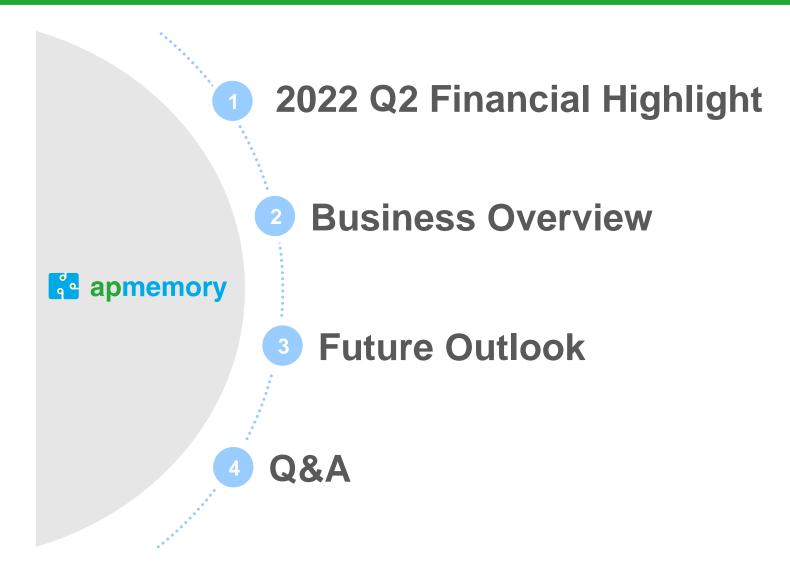


Disclaimer

The forward-looking statements contained in the presentation are subject to risks and uncertainties and actual results may differ materially from those expressed or implied in these forward-looking statements.

AP Memory makes no representation or warranty as to the accuracy or completeness of these forward-looking statements and nor does AP Memory undertake any obligation to update any forward-looking statements, whether as a result of new information or future events.

Agenda



01 2022 Q2 Financial Highlight



Consolidated Income Statement

(in NT\$K)	2Q22	1Q22	2Q21	QoQ	YoY
Net Revenue	1,538,648 100%	1,544,730 100%	1,633,506 100%	0%	(6%)
Gross Margin	630,222 41%	721,263 47%	751,959 46%	(13%)	(16%)
Operating Expenses	(172,483) (11%)	(186,303) (12%)	(153,335) (9%)	(7%)	12%
Operating Margin	457,739 30%	534,960 35%	598,624 37%	(14%)	(24%)
Non-Operating Income and Expenses	290,246 19%	217,598 14%	(19,402) (2%)	33%	1596%
Profit before income tax	747,985 49%	752,558 49%	579,222 35%	(1%)	29%
Income tax expense	(125,847) (9%)	(195,556) (13%)	(122,967) (7%)	(36%)	2%
Net income	622,138 40%	557,002 36%	456,255 28%	12%	36%
Basic Earnings per share(NT\$	\$3.85	\$3.53	\$3.08*		
	\				

^{*} Retroactively adjusted for the effect of the stock split.



Consolidated Balance Sheet

	/					
	2022.6.30		2022.3.31		2021.12.31	
(in NT\$K)	AMT	%	AMT	%	AMT	%
Cash and Cash Equivalents	7,998,780	64%	7,895,575	65%	2,517,447	40%
Account Receivables	997,972	8%	797,803	7%	854,080	14%
Inventories	2,127,025	17%	1,748,628	14%	1,696,621	27%
Total Assets	12,473,075	100%	12,131,489	100%	6,278,643	100%
Liabilities	2,287,929	18%	2,584,784	21%	1,483,688	24%
Shareholders' Equity	10,185,146	82%	9,546,705	79%	4,794,955	76%
Net Worth Per Share(NT\$)	63.1		59.1		32.2	

02 Business Overview



Business Overview

IoT BU

Business model

- Sales of IoT RAM
 - >90% Known-Good-Die (KGD) + WLCSP
 - Customized to fit applications

Products & Applications

- IoT RAM, IPD
- Connectivity, Wearables, and Others

Market position

- Strong market share in global IoT RAM market
- Spec Leader

Highlights

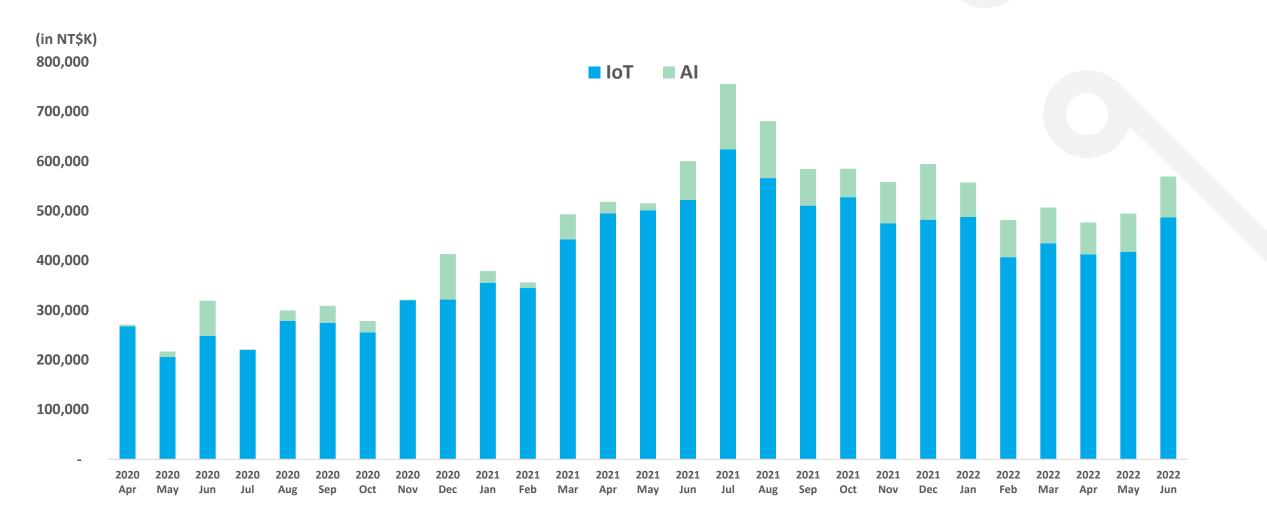
- Shipping ~1 billion units yearly
- Non-cyclical, stable profit margin
- Market leader

AI BU

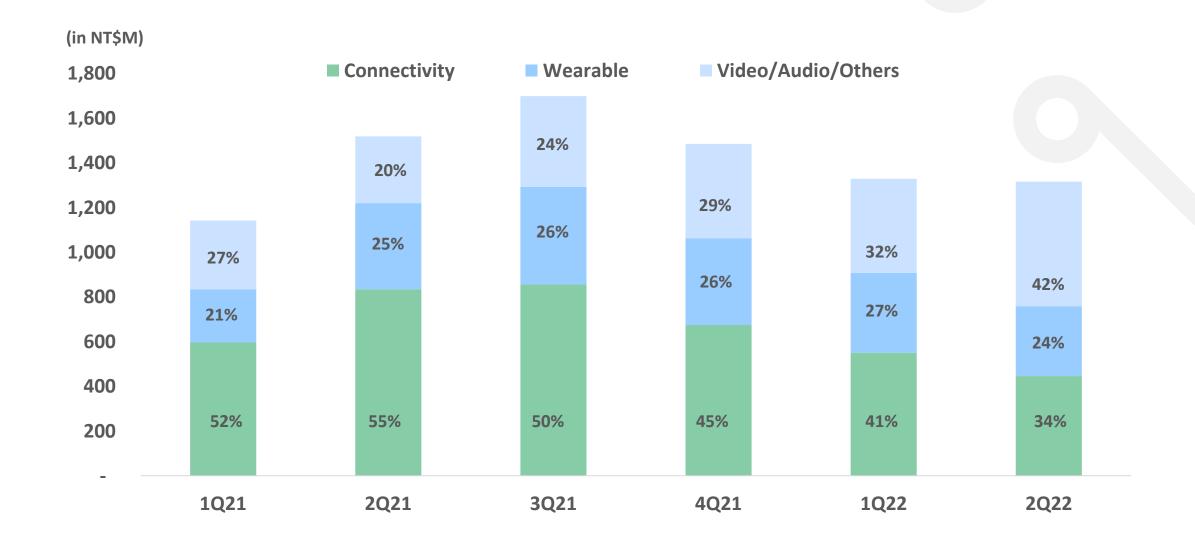
- Licensing/NRE+ royalty-like DRAM wafer sales for VHM[™]
 - Design phase: License fee of VHM[™]
 - Production phase: sales of VHMTM wafers, one needed for each logic wafer, therefore royalty-like
- VHMTM DRAM and related IP
- ETH mining, AI, and other HPC applications
- Disruptive technology
- Creating a whole new market & ecosystem
- VHMTM :
 - o world's first 3D integration of DRAM and logic chips
- Proven performance leadership in the ETH mining market
- Gradually accepted by mainstream applications

Note: VHM™ (Very High-bandwidth Memory) is an AP Memory trademark.

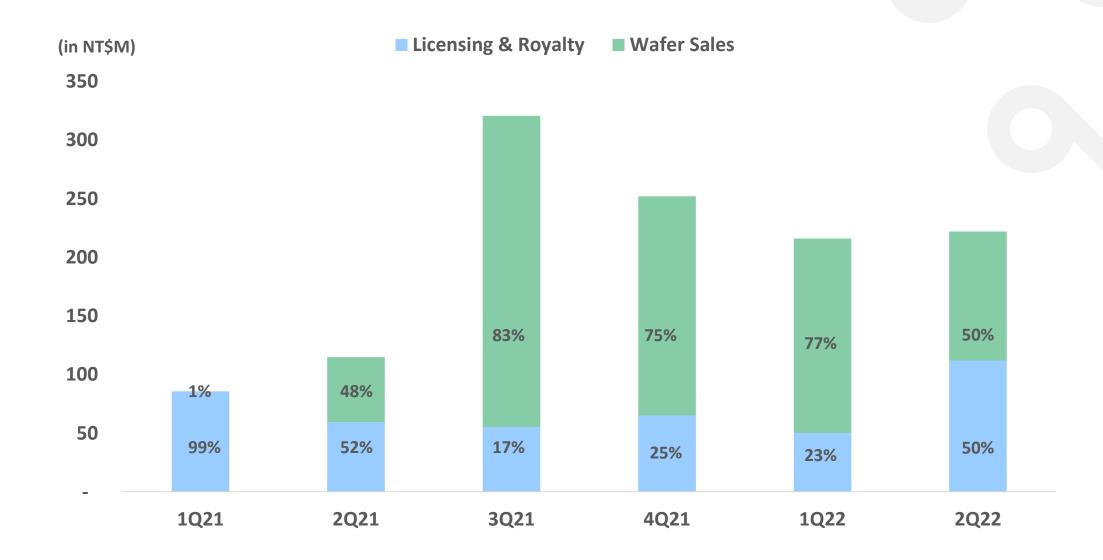
Monthly Revenue Trend



IoT BU Revenue by category



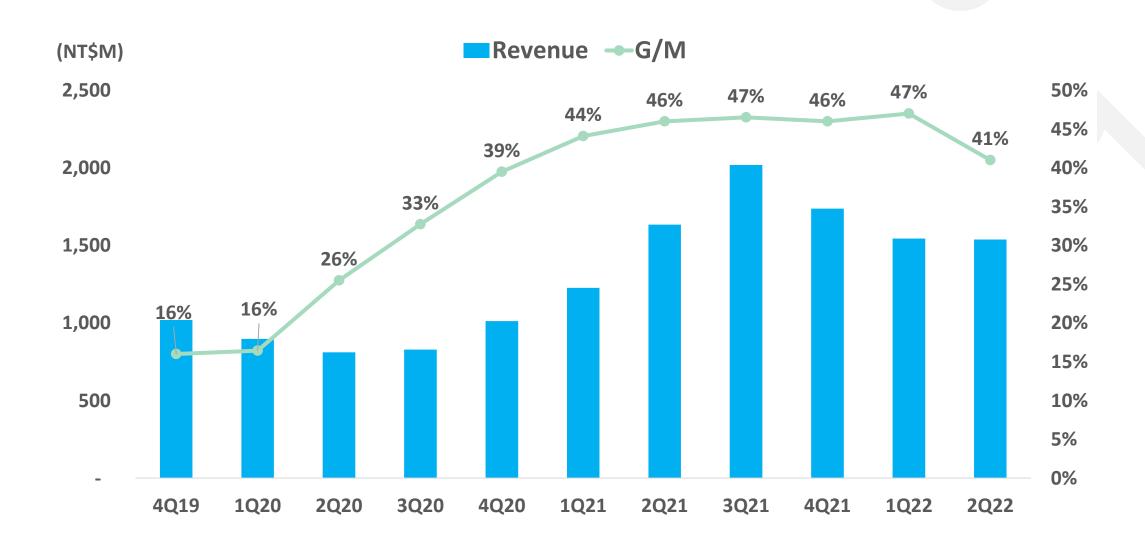
Al BU Revenue by category



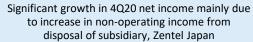
03 Future Outlook

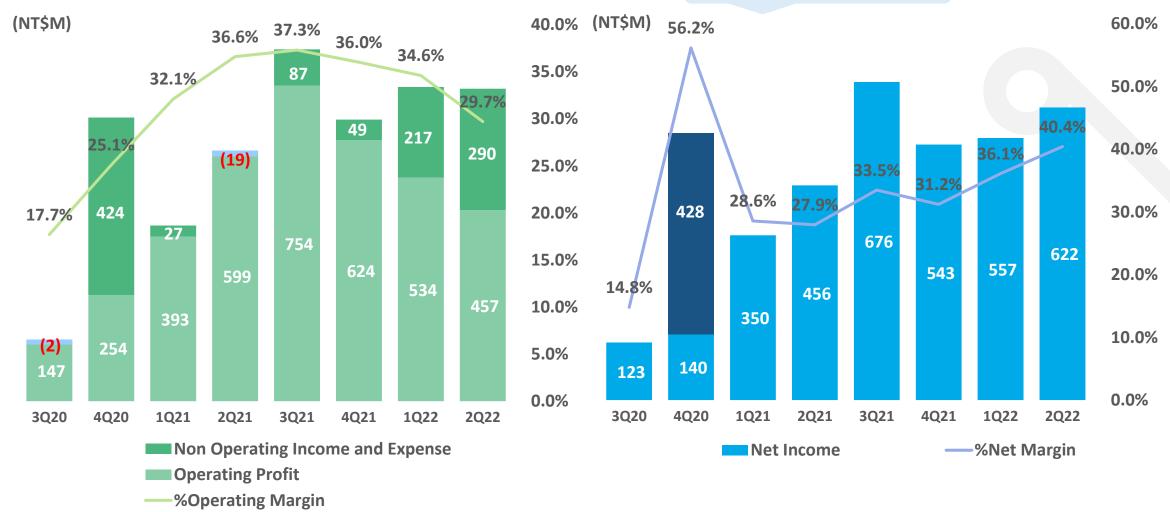


Revenue & Gross Margin



Operating Profit & Net Income





Future Outlook

IoT

Mid-Term

- Supply chain recovering from shortage
- Inventory correction

Long-term

- Stable and growing cash flow
- Riding long-term IoT growth

AI

We continue to be optimistic about
 VHM[™] ramp & new design-in

- Vast opportunities
- Execution is the key

Note: VHM™ (Very High-bandwidth Memory) is an AP Memory trademark.

Q&A

IR mail: ir@apmemory.com

IR Tel: +886-3-5601651

